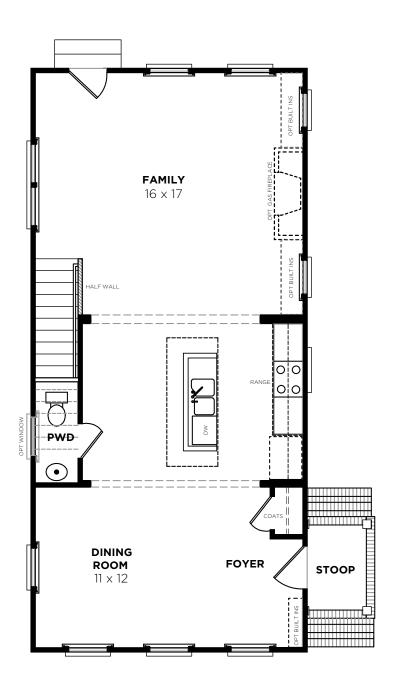


- LILY -

1,580 sq. ft. 3 bedrooms • 2.5 baths First Floor

FLOOR PLAN REPRESENTS
- S EXTERIOR -



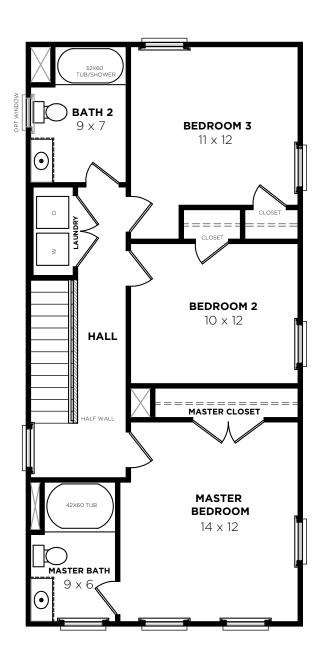
SUMMERS CORNER



- LILY -

1,580 sq. ft. 3 bedrooms • 2.5 baths Second Floor

FLOOR PLAN REPRESENTS
- S EXTERIOR -

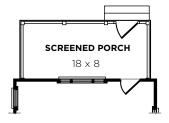


SUMMERS CORNER.

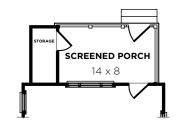


1,580 sq. ft. 3 bedrooms · 2.5 baths Options

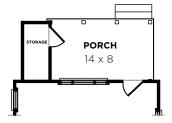
FLOOR PLAN REPRESENTS - S EXTERIOR -



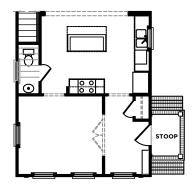
OPT REAR SCREENED PORCH



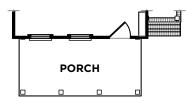
OPT STORAGE ROOM W/ REAR SCREENED PORCH



OPT STORAGE ROOM W/ REAR PORCH



OPT ALTERNATE KITCHEN LAYOUT



OPT FRONT PORCH

SUMMERS CORNER



- LILY -

1,580 sq. ft. 3 bedrooms • 2.5 baths

- S -



- T -



SUMMERS CORNER.